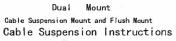
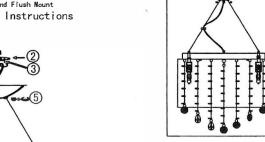
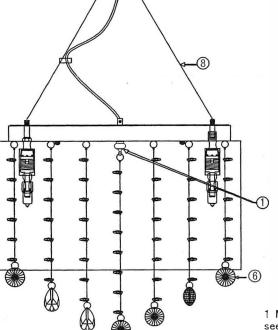


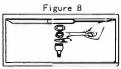
## Specification of installation

- In order to ensure safety use, please notice the following items:
- , Read and understand the whole Specification.
- . Suitable for the use of 110-130V and 60Hz.
- . Please wear gloves as installment and avoid rot on the surface of plating.
- Must be installed on the fixed places and be checked annually.
- Please turn off the lighting source by soft cloth as cleaning prohibited to use of rotted detergent.
- .Please connect with the local sales service center when there are any abnormality.









- 1 Mount shade to fixture see figure B
- 2 Mounting bracket
- 3 Mounting bracket screw
- 4 Canopy/Wire connection
- 5 Canopy mounting screw
- 6 Hanging Crystals
- 7 Complimentary G9 Bulb
- 8 Adjustable Hanging cable

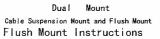
Item # HF1504-BLK



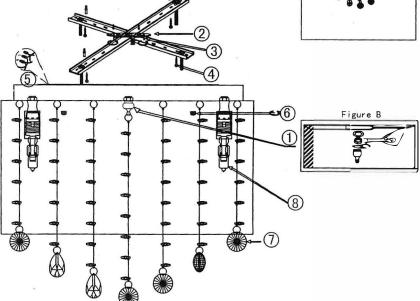
## Specification of installation

In order to ensure safety use, please notice the following items:

- Read and understand the whole Specification.
- . Suitable for the use of 110-130V and 60Hz.
- . Please wear gloves as installment and avoid rot on the surface of plating.
- Must be installed on the fixed places and be checked annually.
- Please turn off the lighting source by soft cloth as cleaning prohibited to use of rotted detergent,
- Please connect with the local sales service center when there are any abnormality.







- 1 Mount shade to fixture see figure B
- 2 Mounting bracket
- 3 Mounting bracket screw
- 4 Self-taping Screw
- 5 Wire connection Terminal
- 6 Screw to mount fixture to bracket
- 7 Hanging crystals
- 8 Complimentary G9 Bulb

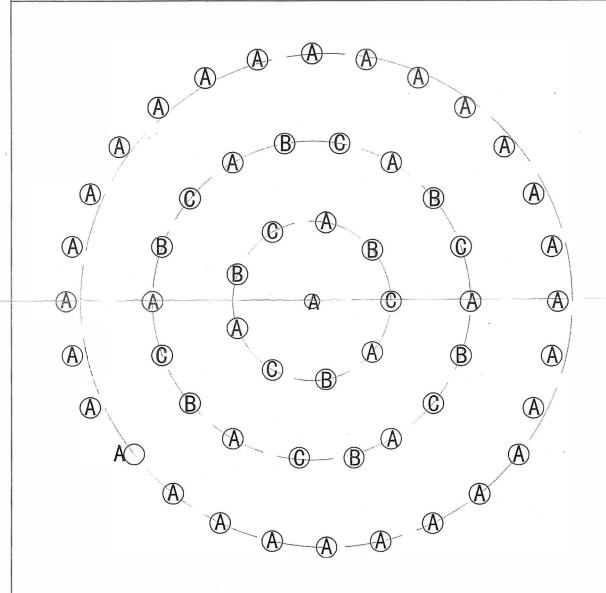
Item # HF1504-BLK

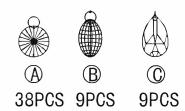
one

two



## Crystal hanging diagrammatic sketch





Product coding: HF1504-BLK